

Indoor Environments Division Office of Radiation and Indoor Air Revised August 2003 402-K-03-006



Isigloor Air Quality & Student Performance

Revised¹

The Problem

How Does Indoor Air Quality Affect a Child's Ability to Learn?

Evidence continues to emerge showing that poor indoor air quality (IAQ) can cause illness requiring absence from school, and can cause acute health symptoms that decrease performance while at school. In addition, recent data suggest that poor IAQ may directly reduce a person's ability to perform specific mental tasks requiring concentration, calculation, or memory.



Air in most indoor environments contains a variety of particles and gaseous contaminants. These contaminants are commonly referred to as *indoor pollutants* when they affect human health and performance. Indoor temperature and relative humidity can also affect health and performance directly, and can affect human performance indirectly by influencing the airborne level of molds and bacteria.

Most often, poor indoor air quality results from the failure to follow practices that help create and maintain a healthy indoor environment. Common examples include failure to:

- control pollution sources such as art supplies and laboratory activities
- control temperature and humidity
- ▶ control moisture and clean up spills
- ventilate each classroom adequately
- adequately perform housekeeping and maintenance
- ▶ use integrated pest management to minimize the use of pesticides

Schools should be designed, built, and maintained in ways to minimize and control sources of pollution, provide adequate exhaust and outdoor air ventilation by natural and mechanical means, maintain proper temperature and humidity conditions, and be responsive to students and staff with particular sensitivities such as allergies or asthma. Failure to deal adequately with any of these issues may go unnoticed, but can and often does take its toll on health, comfort, and performance of teachers and students in school.

The Consequences

Specific Evidence

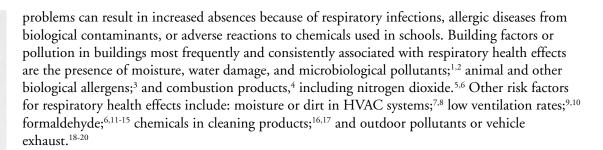
Illnesses Resulting from Poor Indoor Air Quality Increase School Absences

Evidence from schools that various environmental conditions are closely associated with the incidence of objectively measurable adverse health effects is rapidly emerging. Indoor air quality

'Substantial portions of this revised document are based on a literature review funded by the Environmental Protection Agency. The literature review was conducted by Mark Mendell from Lawrence Berkeley National Laboratory, and Garvin Heath from the University of California at Berkeley. Evidence of the association between indoor environmental quality and human performance is taken from school settings wherever possible, but it is supplemented by similar evidence in other environments where information from school environments is lacking.

Soma Medical Sdn Bhd - No. 92A, Lorong Maarof Bangsar Park 59000 Kuala Lumpur - Malaysia - South East Asia
Tel: +60 3 2287 5790 - Fax: +60 3 2287 6790 - Email: sales@somamedical.net - www.somamedical.net - www.somamedicalnes.com

Recent data
suggest that
poor IAQ can
reduce a
person's ability
to perform
specific mental
tasks requiring
concentration,
calculation or
memory.



Children's overall performance decreases due to sickness or absence from school.²¹⁻²⁴ Building-associated health effects can increase student or teacher absences from school and degrade the performance of children or teachers while in school. Respiratory health effects, such as respiratory infections and asthma, are the illnesses most closely associated with increased absenteeism. In fact, asthma-related illness is one of the leading causes of school absenteeism, accounting for over 14 million missed school days per year.²⁵

Measured Loss in Performance from Indoor Pollution Sources or Inadequate Ventilation

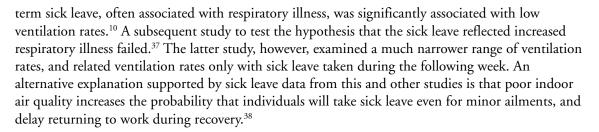
Recent studies relate direct performance measurements to changes in indoor air quality. For example, a European study of 800 students from 8 schools provides data on indoor air quality, health symptoms, and students' ability to concentrate. In the study, carbon dioxide measurements were taken in the classrooms and students were given a health symptom questionnaire. A computer-based program scored their ability to concentrate. The main source of carbon dioxide in buildings is exhaled breath. Carbon dioxide itself is not a health threat at levels typically found indoors, but when outdoor air ventilation rates are low, carbon dioxide levels and other pollution levels are not diluted as much and therefore also tend to be high. In the study, student scores on the concentration test were lower and their health symptom responses to the questionnaire were inferior when carbon dioxide levels increased. This finding, which was statistically significant, suggests that reduced ventilation rates (and higher indoor pollution) is associated with a decreased ability to concentrate along with increased adverse health symptoms. Another study²⁷ of students shows similar results when using subjective reports of performance, while laboratory studies of the effects of a mixture of VOC on adults shows that elevated volatile organic compounds (VOCs) can decrease performance of sensitive adults, though not necessarily on those that are not sensitive.

Studies of adults in office settings generally support these associations. In a controlled study of 30 female adults working in an office environment, a 20-year old used carpet, which served as a pollution source, was periodically introduced on racks behind a screen so that subjects had no way of knowing when the carpet was present. 30 The subjects were tested in typing, arithmetic, logical reasoning, memory, and creative thinking during several trials with and without the carpet present. These tasks are similar to the kinds teachers and students perform in school. During the trials without the carpet, the subjects' performance improved in all tasks by 2-6 percent. When the carpet was present, the prevalence of headaches during tasks requiring concentration increased, suggesting that at least part of the effect on performance was from pollution-related adverse health effects. In a later study using the same procedure, increasing ventilation rates with the carpet present resulted in statistically significant improvements in performance. 31

In a similar although more limited study of typing performance and perceptions of air quality, computers were used as the pollution source. Computers can emit a variety of VOCs as internal temperatures of various components rises. In this study, the air was perceived to be fresher and typing performance improved in the absence of the computers.

Evidence is increasing that health, comfort, and performance of adults improve at higher ventilation rates.³²⁻³⁶ In addition, a recent controlled study in office buildings found that short-

Asthma-related illness is one of the leading causes of school absenteeism, accounting for over 14 million missed school days per year.



Ventilation rates in most schools are below recommended levels, both in the United States and in Europe. 39-44 In fact, in a California study, 39 one third of the schools had ventilation rates that were less than half the recommended levels. Thus, the prevalence of low ventilation rates, combined with the continually growing evidence of the positive impact that outdoor air ventilation has on health and human performance, suggests a clear opportunity for improving IAQ design and management of school facilities. The availability of energy recovery technology in ventilation systems, and the availability of software tools to evaluate the financial implications of this technology, 45 may facilitate acceptance of higher ventilation rates.

Thus, the evidence is increasing in studies of both schools and other settings that indoor pollution or inadequate ventilation can decrease student and teacher performance. These studies reinforce others that relate degradation in indoor air quality with increased frequency of adverse health symptoms or absenteeism. IAQ management in schools, including pollutant source control and provisions for adequate ventilation, appears to provide a healthy indoor environment conducive to improved student and teacher health, higher school attendance, increased school funding, and improved student performance. Furthermore, the pervasive problem of inadequate ventilation in schools provides a significant opportunity to improve school conditions that leads to improved performance of teachers and students.

Effects from Mild Symptoms of Distress

What about people who do not have a diagnosable illness, but simply do not feel well? People may report feeling lethargic, having headaches, having a mild sore throat or itchy eyes, or they may have a sense that the air is "stale," "stuffy," or "too dry."

Motivation can often overcome small burdens of environmental stress so that children's demonstrated performance may not decline. Evidence from adults, however, suggests that continued environmental stress can drain a person's physical and mental resources and ultimately affect their performance. For example, evidence from office workers suggests that, when individuals experience just two symptoms of discomfort (e.g., dry eyes, itchy or watery eyes, dry throat, lethargy, headache, chest tightness), they begin to perceive a reduction in their own performance. That perception increases as the number of symptoms increases, averaging a 3-percent loss with three symptoms, and an 8-percent loss with five symptoms. ⁴⁶ This suggests that when large numbers of students and staff experience signs of discomfort related to the air inside their school, teaching and learning performance will degrade over time.

Effects of Temperature and Humidity

In addition to indoor pollution and ventilation, studies suggest that various activities such as typing or driving a vehicle are diminished when people are demonstrably too cold or too hot. Maintaining temperature at the warm end of the comfort zone tends to increase adverse health symptoms, while temperatures at the cool end of the comfort zone tend to reduce symptoms. Similarly, individuals perceive the quality of the indoor air to be better when humidity is at the low end of the comfort zone. ⁴⁷⁻⁴⁹

Continued
environmental
stress can drain
children's
physical and
mental
resources and
ultimately
affect their
performance.

There is also good evidence that moderate changes in room temperature, even within the comfort zone, affect children's abilities to perform mental tasks requiring concentration, such as addition, multiplication, and sentence comprehension. Overall, warmer temperatures tend to reduce performance, while colder temperatures reduce manual dexterity and speed.⁵⁰ In general, the need to avoid extreme conditions and to provide for as much individual temperature control as possible is strongly supported.⁵¹⁻⁵²

Will Performance Be Affected Even If No One Is Complaining?

Performance can certainly be expected to suffer if conditions are serious enough for people to complain. The lack of complaints, however, is *not* an indication that performance cannot be improved. For example, in the above studies, symptoms were solicited through questionnaires (as opposed to complaints), and tests were performed on individuals in typical school and office environments. That is, the reductions in performance were recorded under circumstances that easily could have gone unnoticed because of the absence of complaints.

Filtration, Housekeeping, and HVAC Maintenance

One study in schools and several with adult subjects also suggest relationships between health symptoms and airborne or surface-level dust^{27,53-55} and between health benefits and good housekeeping protocols that thoroughly remove dust from surfaces.^{56,57} Some studies show health and comfort benefits from efforts to reduce airborne particles.^{58,59} One such study in an office building showed a statistically significant reduction in mental confusion when 95 percent of airborne particles between 0.3 and 0.5 microns in size were removed by filtration.⁶⁰ The study also showed reduced fatigue and improved productivity, although these results were not statistically significant.

Early studies in schools have found that air conditioning is associated with lower absentee rates⁶¹ or improved performance,⁶² and that schools with humidification systems are also associated with lower absentee rates. More recent and more rigorous studies in offices, however, show the opposite to be true. This discrepancy may be explained by the fact that, while air conditioning and humidification systems are designed to control temperature and humidity (a positive effect), they may also become contaminated with biological pollutants (a negative effect) if they are not judiciously maintained. A review of building investigation reports also suggests significant benefits to health and performance from good HVAC maintenance.⁶³ Presumably, these benefits result because properly maintained HVAC systems can provide consistently good thermal and ventilation control while also reducing the risk of biological contamination.

Overall, the evidence suggests that good housekeeping designed to control surface dust plus care and maintenance of the HVAC system, including provisions for good filtration performance, are important aspects of school operating protocols designed to improve student health and performance.

Outdoor Pollution


A major component of an IAQ management plan is the control of pollutants that may enter the school from the outdoors. Studies provide evidence of increased school absenteeism from outdoor pollutants such as carbon monoxide⁶⁴ and particles.⁶⁴⁻⁶⁷ This evidence suggests that particular attention to potential exposures from school bus exhausts and other vehicle exhausts and that improved filtration of particles in locations with high levels of outdoor pollution may be advisable.

The Solution

What You Can Do

Because poor indoor air quality results from failure to follow practices that help create and maintain a healthy indoor environment, being proactive in managing potential IAQ hazards will

Indoor Air Quality and Student Performance



assist with maintaining the indoor environment of a school facility. School systems should take advantage of available programs to improve and maintain good indoor environmental quality, and specifically, good indoor air quality in their schools. Programs can be targeted to the maintenance of existing school facilities and to new school construction.

The U.S. Environmental Protection Agency has published voluntary guidance that addresses indoor air quality in schools. By applying no-cost or low-cost approaches outlined in the IAQ Tools for Schools (IAQ TfS) Action Kit, schools can find cost-effective approaches toward making the school environment more conducive to improved health and performance of teachers and students.

The IAQ TfS Kit is free to schools and school districts who make the request on school letterhead. To order the Kit contact the IAQ Information Clearinghouse:

IAQ Info

P.O. Box 37133

Washington, D.C. 20013-7133

Call: 1-800-438-4318, Fax: 703-356-5386, or Email: iaqinfo@aol.com

When requesting the *IAQ TfS* Kit, specify EPA document number 402-K-95-001.

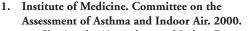
Visit the IAQ Tools for Schools Web site and download the Kit, learn about training opportunities, and read about schools around the country that are using the Kit.

www.epa.gov/iaq/schools

Additional Resources

A searchable bibliography of studies dealing with indoor health and productivity (including abstracts of many of the references cited below) is available through the Indoor Health and Productivity (IHP) project. To view, visit http://www.IHPcentral.org

References



Clearing the Air: Asthma and Indoor Exposures. Washington, DC, National Academy Press.

Bornehag, C.G., G. Blomquist, et al. 2001.

"Dampness in buildings and health: Nordic interdisciplinary review of the scientific evidence on associations between exposure to 'dampness' in buildings and health effects (NORDDAMP)." Indoor Air: International Journal of Indoor Air Quality and Climate 11(2):72-86.

3. Platts-Mills, T.A.E. 2000.

Allergens Derived from Arthropods and Domestic Animals. Indoor Air Quality Handbook. Eds., J. Spengler, J. M. Samet, and J. F. McCarthy. New York, McGraw-Hill:43.1-43.15.

4. Burr, M.L. 2000.

Combustion Products. In: Indoor Air Quality Handbook. Eds., J. Spengler and J.M. Samet. New York, McGraw-Hill:29.3-29.25.

5. Pilotto, L.S., R.M. Douglas, et al. 1997.

"Respiratory effects associated with indoor nitrogen dioxide exposure in children." International Journal of Epidemiology 26(4):788-

6. Norback, D., R. Walinder, et al. 2000.

"Indoor air pollutants in schools: Nasal patency and biomarkers in nasal lavage." Allergy 55(2):163-70.

7. Mendell, M.J., G.N. Naco, et al.

"Work-related respiratory symptoms in office workers: Analyses of standardized data from NIOSH Health Hazard Evaluations" (in preparation).

8. Sieber, W.K., L.T. Stayner, et al. 1996.

"The National Institute for Occupational Safety and Health indoor environmental evaluation experience. Part Three: Associations between environmental factors and self-reported health conditions." Applied Occupational and Environmental Hygiene 11(12):1387-92.



9. Menzies, R., R. Tamblyn, et al. 1993.

"The effect of varying levels of outdoor-air supply on the symptoms of sick building syndrome." *New England Journal of Medicine* 328(12):821–7.

10. Milton, D.K., P.M. Glencross, et al. 2000.

"Risk of sick leave associated with outdoor air supply rate, humidification, and occupant complaints." *Indoor Air* **10**(4):212–21.

11. Pazdrak, K., P. Gorski, et al. 1993.

"Changes in nasal lavage fluid due to formaldehyde inhalation." *International Archives of Occupational and Environmental Health* 64(7):515–9.

12. Wantke, F., C.M. Demmer, et al. 1996.

"Exposure to gaseous formaldehyde induces IgE-mediated sensitization to formaldehyde in school-children." *Clinical and Experimental Allergy* 26(3):276–80.

13. Smedje, G., D. Norback, et al. 1997.

"Asthma among secondary school children in relation to the school environment." *Clinical and Experimental Allergy* **27**(11):1270–8.

14. Garrett, M.H., M.A. Hooper, et al. 1999.

"Increased risk of allergy in children due to formaldehyde exposure in homes." *Allergy* 54(4):330–7.

15. Franklin, P.J., P.W. Dingle, et al. 2000.

"Formaldehyde exposure in homes is associated with increased levels of exhaled nitric oxide in healthy children." *Healthy Buildings 2000: Exposure, Human Responses and Building Investigations*, Espoo, Finland, SIY Indoor Air Information Oy, Helsinki, Finland.

16. McCoach, J.S., A.S. Robertson, et al. 1999.

"Floor cleaning materials as a cause of occupational asthma." *Indoor Air '99: The 8th International Conference on Indoor Air Quality and Climate*, Edinburgh, Scotland, Construction Research Communications Ltd.

17. Zock, J., M. Kogevinas, et al. 2001.

"Asthma risk, cleaning activities and use of specific cleaning products among Spanish indoor cleaners." *Scandinavian Journal of Work, Environment, and Health* 27:76–81.

18. Guo, Y.L., Y.C. Lin, et al. 1999.

"Climate, traffic-related air pollutants, and asthma prevalence in middle-school children in Taiwan." *Environmental Health Perspectives* 107(12):1001–6.

19. Wyler, C., C. Braun-Fahrlander, et al. 2000.

"Exposure to motor vehicle traffic and allergic sensitization. The Swiss Study on Air Pollution and Lung Diseases in Adults (SAPALDIA) Team." *Epidemiology* 11(4):450–6.

20. Steerenberg, P.A., S. Nierkens, et al. 2001.

"Traffic-related air pollution affects peak expiratory flow, exhaled nitric oxide, and inflammatory nasal markers." *Archives of Environmental Health* **56**(2):167–74.

21. Douglas, J.W.B, and J.M. Ross. 1965.

"The effects of absence on primary school performance." *The British Journal of Educational Psychology* **35**:28–40.

22. Weitzman, M., L.V. Klerman, et al. 1982.

"School absence: A problem for the pediatrician." *Pediatrics* **69**(6):739–46.

23. O'Neil, S.L., N. Barysh, et al. 1985.

"Determining school programming needs of special population groups: A study of asthmatic children." *The Journal of School Health* 55(6):237–9.

24. Silverstein, M.D., J.E. Mair, et al. 2001.

"School attendance and school performance: A population-based study of children with asthma." *Journal of Pediatrics* 139(2):278–83.

25. U.S. Centers for Disease Control and Prevention. 2002.

"Surveillance for Asthma-United States, 1980-1999." *Morbidity and Mortality Weekly Report.* 51 (SS01):1-13.

26. Myhrvold, A.N., E.Olsen, and O. Lauridsen 1996.

Indoor Environment in Schools—Pupils' Health and Performance in regard to CO₂
Concentrations. In *Indoor Air '96*. The Seventh International Conference on Indoor Air Quality and Climate. Vol 4, pp. 369–371.

27. Smedje, G., D. Norback, et al. 1996.

"Mental performance by secondary school pupils in relation to the quality of indoor air." *Indoor* Air '96. The 7th International Conference on Indoor Air Quality and Climate, Nagoya, Japan.

28. Mrlhave, L., S.K. Kjaergaard, et al. 2000.

"Sensory and other neurogenic effects of exposures to airborne office dust." *Healthy Buildings 2000: Exposure, Human Responses and Building Investigations,* Espoo, Finland, SIY Indoor Air Information Oy, Helsinki, Finland.

29. Otto, D.A., H.K. Hudnell, et al. 1992.

"Exposure of humans to a volatile organic mixture. I. Behavioral assessment." *Archives of Environmental Health* 47(1):23–30.

30. Wargocki, P., D.P. Wyon, et al. 1999.

"Perceived air quality, SBS-symptoms and productivity in an office at two pollution loads." *Indoor Air '99. The Eighth International Conference on Indoor Air Quality and Climate.* Vol 2, pp. 131–136.

31. Wargocki, P., D.P. Wyon, et al. 2000.

"The effects of outdoor air supply rate in an office on perceived air quality, Sick Building Syndrome (SBS) and productivity." *Indoor Air* **10**(4)222–36.



32. Sundell, J., T. Lindvall, and B. Stenberg. 1991.

"Influence of type of ventilation and outdoor airflow rate on the prevalence of SBS symptoms." IAQ '91. Conference of the American Society of Heating, Refrigerating, and Air-Conditioning Engineers, Inc. Washington, DC.

33. Sundell, J. 1994.

"On the association between building ventilation characteristics, some indoor environmental exposures, some allergic manifestations and subjective symptom reports." International Journal of Indoor Air Quality and Climate Supplement No. 2/94.

34. Mendell, M. 1993.

"Non-specific symptoms in office workers: A review and summary of the epidemiologic literature." Indoor Air 3:227-36.

35. Seppanen, O.A., W.J. Fisk, et al. 1999.

"Association of ventilation rates and CO, concentrations with health and other responses in commercial and institutional buildings." Indoor Air-International Journal of Indoor Air Quality and Climate 9(4):226-252.

36. Apte, M., W. Fisk, and J. Daisey. 2000.

"Associations between indoor CO, concentrations and sick building syndrome symptoms in U.S. Office buildings: An analysis of the 1994-1996 BASE study data." Indoor Air 10:246-57.

37. Myatt, T.A., et al. 2002.

"An intervention study of outdoor air supply rates and sick leave among office workers.' Indoor Air '2002. The 9th International Conference on Indoor Air and Climate, Monterey, CA. 1:778-83.

38. Leyten, J.L., and A.C. Boerstra. 2002.

"Two distinct causal paths from indoor air problems to sickness absenteeism." Indoor Air '2002. The 9th International Conference on Indoor Air and Climate, Monterey, CA. 1:820-1.

39. California Energy Commission. 1995.

<u>Air exchange rates in non-residential buildings in</u> California. California Energy Commission.

40. Daisey, J.M., W.J. Angell, et al.

"Indoor air quality, ventilation and health symptoms in schools: An analysis of existing information." Indoor Air (in press).

41. Myhrvold, A.N., E. Olsen, et al. 1996.

"Indoor environment in schools - Pupils' health and performance in regard to CO, concentrations. Indoor Air '96. The 7th International Conference on Indoor Air Quality and Climate. Vol 4, pp.369-371.

42. Bartlett, K.H., S.M. Kennedy, et al. 1999.

"Predictors of exposure to indoor CO2 and bioaerosols in elementary school classrooms." Indoor Air '99: The 8th International Conference on Indoor Air and Climate, Edinburgh, Scotland.

43. Braganza, E., C. Fontana, et al. 2000.

"Baseline measurements of indoor air quality comfort parameters in eight United States elementary and secondary schools." Healthy Buildings 2000: Exposure, Human Responses and Building Investigations, Espoo, Finland, SIY Indoor Air Information Oy, Helsinki, Finland.

44. Smedje, G., and D. Norback 2000.

"New ventilation systems at select schools in Sweden-effects on asthma and exposure." Archives of Environmental Health 55(1):18-25.

45. U.S. EPA. 2002.

School Advanced Ventilation Engineering Software (SAVES). Indoor Environments Division. On the Web (3/2/03) at http:// www.epa.gov/iaq/schooldesign/saves.html.

46. Raw, G.J., M.S. Roy, and A. Leaman. 1990.

"Further findings from the office environment survey: Productivity." Indoor Air 1990. The Fifth International Conference on Indoor Air Quality and Climate. Vol 1, pp. 231-36.

47. Fang, L., G. Clausen, and P.O. Fanger. 1998.

"Impact of temperature and humidity on the perception of indoor air quality." Indoor Air 8(2):80-90.

48. Fang, L., G. Clausen, and P.O. Fanger. 1998.

"Impact of temperature and humidity on perception of indoor air quality during immediate and longer whole-body exposures." Indoor Air 8(4):276-84.

49. Fang, L., P. Wargocki, et al. 1999.

"Field study on the impact of temperature, humidity and ventilation on perceived air quality." Indoor Air '99. The Eighth International Conference on Indoor Air Quality and Climate. Vol 2, pp. 107-112.

50. Levin, H. 1995.

"Physical factors in the indoor environment." Occupational Medicine: State of the Art Reviews 10(1):59-94.

51. Wyon, D.P., I.B. Andersen, and G.R. Lundqvist.

"The effects of moderate heat stress on mental performance." Scandinavian Journal of Work, Environment, and Health 5:352-61

52. Wyon, D.P. 1991.

"The ergonomics of healthy buildings: Overcoming barriers to productivity." IAQ '91: Post Conference Proceedings. American Society of Heating, Refrigerating, and Air-Conditioning Engineers, Inc. Atlanta, pp. 43-6.

53. Skov, P., and O. Valbjorn. 1987.

"The 'sick' building syndrome in the office environment: The Danish Town Hall study." Environment International 13: 339-49.



54. Gravesen, S., P. Skov, et al. H. 1990.

"The role of potential immunogenic components of dust (MOD) in the sick-building-syndrome." *Indoor Air '90*, 1:9–13. Ottawa, CMHC.

55. Gyntelberg, F., P. Suadicani, et al. 1994.

"Dust and the sick building syndrome." *Indoor Air* 4:223–38.

56. Raw, G..J., M.S. Roys, and C. Whitehead. 1993.

"Sick building syndrome: Cleanliness is next to healthiness." *Indoor Air* **3**:237–45.

57. Skyberg, K., K.R. Skulberg, et al. 1999.

"Dust reduction relieves nasal congestion. A controlled intervention study on the effect of office cleaning, using acoustic rhinometry." Indoor Air '99: The 8th International Conference on Indoor Air and Climate, Edinburgh, Scotland.

58. Fogarty, R. 2000.

"Eliminating IAQ complaints by eliminating ultrafine particles." *Healthy Buildings 2000*. 1:207–11.

59. Wyon, D.P. 2000.

"The effects on health and self-estimated productivity of two experimental interventions which reduced airborne dust levels in offfice premises." *Healthy Buildings 2000.* 1:641–6.

60. Mendell, M.J., W.J. Fisk, et al. 2002.

"Enhanced particle filtration in a non-problem office environment: A double-blind crossover intervention study." *Epidemiology* (in press).

61. Green, G.H. 1974.

"The effect of indoor relative humidity on absenteeism and colds in schools." *ASHRAE Transactions* **80**:131–41.

62. McNall, P.E., and R.G. Nevins. 1967.

"Comfort and academic achievement in an air-conditioned junior high school: A summary evaluation of the Pinellas County experiment." ASHRAE Transaction 73:3.1–3.17.

63. Sieber, W.K., L.T. Stayner, et al. 1996.

"The National Institute for Occupational Safety and Health Indoor Environmental Evaluation Experience. Part Three: Associations Between Environmental Factors and Self-Reported Health Conditions." *Applied Occupational and Hygiene Journal* 11(12):1387–92.

64. Chen, L., B.L. Jennison, et al. 2000.

"Elementary school absenteeism and air pollution." *Inhalation Toxicology* **12**(11):997–1016.

65. Ransom, M.R., and C.A. Pope, 3rd. 1992.

"Elementary school absences and PM₁₀ pollution in Utah Valley." *Environmental Research* **58**(2):204–19.

66. Makino, K. 2000.

"Association of school absence with air pollution in areas around arterial roads." *Journal of Epidemiology* **10**(5):292–9.

67. Gilliland, F.D., K. Berhane, et al. 2001.

"The effects of ambient air pollution on school absenteeism due to respiratory illnesses." *Epidemiology* 12(1):43–54.